## **Results:** Chama district



23,458

average

per NHC

average

transfers

per NHC

savings schemes

and food bank

beneficiaries

visits

ETS transfers

(95% normal deliveries.

5% maternal

complications)

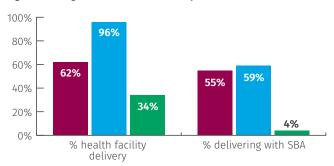
.169

door-to-door

visits by SMAGs

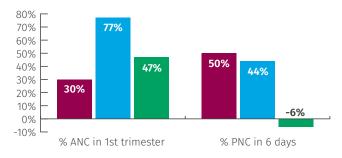
MORE MAMaZ was operational from April 2014-September 2016

Figure 1: Changes in institutional delivery and skilled birth attendance



Source: MORE MAMaZ endline survey

Figure 2: Changes in utilisation of antenatal and postnatal care services



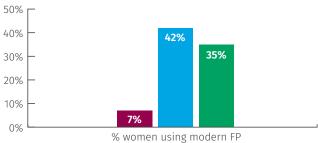
Source: MORE MAMaZ endline survey

Source: Community monitoring system data, January 2015-July 2016

Figure 3: Changes in utilisation of modern family planning methods

50% 

MAMAZ and MORE MAMAZ in Chama



Source: MORE MAMaZ endline survey

Baseline Endline Difference

MORE MAMaZ is funded by Comic Relief. The programme is implemented by Transaid, Health Partners International, Development Data and Disacare in partnership with the Ministry of Health and District Health Teams.







Timeframe:



September 2011 – September 2016 (5 years)

Population coverage by SMAGs: 84,985 (72%) Emergency transport vehicles supplied: 50

**Emergency transport drivers trained: 92** 

**Intervention health facilities: 12** 

**Intervention communities: 120** 

**SMAGs trained:** 1,150

